DIGITAL

Global Equity

October, 2024

Actinver

KEY INFORMATION

ID Price Vendor

Settlement Date

AUM's (mp)

В

N/A

Taxable

Daily

24 hrs.

625.53

52_DIGITAL_B

MX52DI1G00C6

Individual, Legal Entity, Non

Long-Term

Every business day

Global Equity

Share Class

ISIN

Term

Buy

Sell

Rating

Investor

Asset Management

(535.1 mp)

FUND'S DESCRIPTION



(\$)

Global Equity Fund with an Investment Strategy based on companies related to development of technological solutions for the digital economy. To execute this strategy the fund is co-advised by AXA Investment Managers.

FUND KEY ASPECTS

1. Active Managed Global Equity Fund with co-advised by AXA Investment Managers. 2. Fund focus is on companies related to the digital economy based on the following activities: search engines, decision making (e-commerce), logistics (delivery) and

data enablers (big data).

3. The adoption of digital economy is just starting and is currently on a phase of acceleration of growth perspectives.

ACTINVER FUNDS

Ռ֎ղ	LOCAL	EQUITY	GLOBAL EQUITY							
SZ	LOCAL	NEARSHORING		GLOBAL		TEMATIK				
	ACTIVAR ACTICRE	MAYA ACTIED	ACTI500 ACTIRVT	ESFERA ACTGLCS	OPORT1 JPMRVUS	TEMATIK DIG	GITAL ROBOTIK ECOFUND SALUD			

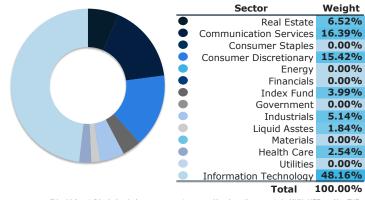
🗕 Active Management 🕂

TOP 10 HOLDINGS¹

Active Management

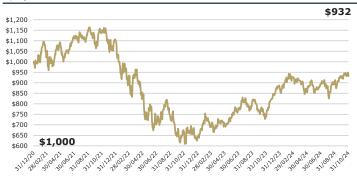
ID Price Vendor	Issuer	Sector	Weight
1ASP_AMZN_*	Amazon.com Inc	Consumer	5.07%
1ASP_GOOG_*	Alphabet Inc	Communica	5.03%
1ASP_NOWW_*	ServiceNow Inc	Informati	4.92%
1ASP_MSFT_*	Microsoft Corp	Informati	4.42%
1ASP_CRM_*	salesforce.com Inc	Informati	4.19%
1ASP_AAPL_*	Apple Inc	Informati	4.19%
1ASP_BKNG_*	Booking Holdings Inc	Consumer	4.19%
1ISP_QTEC_*	First Trust NASDAQ-100	Funds	3.99%
1ASP_PLD_*	Prologis Inc	Real Esta	3.61%
1ASP_NFLX_*	Netflix Inc	Communica	3.51%
		Total	43.11%

SECTOR BREAKDOWN¹

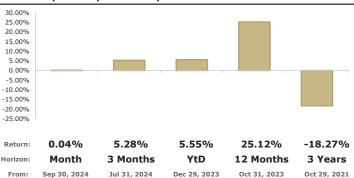


-"Liquid Assets" includes 1-day government repo and/or deposit accounts in MXN, USD and/or EUR.

GROWTH OF HYPOTHETICAL \$1,000.00 USD²



CURRENT RETURNS AS OF OCT 31, 2024; IN USD, ABSOLUTE³



Dec 29, 2023

CALENDAR RETURNS; IN USD, ABSOLUTE³

Share Class B	Jan	Feb	Mar	Apr	Мау	Jun	Jul	Aug	Sep	Oct	Nov	Dec	YEAR
2024	2.23%	2.21%	-1.27%	-6.24%	-0.09%	4.22%	-0.47%	2.60%	2.57%	0.04%			5.55%
2023	11.76%	-3.26%	5.18%	-2.51%	3.63%	6.10%	5.97%	-1.44%	-6.08%	-2.73%	12.81%	5.09%	37.90%
2022	-10.18%	-5.25%	0.26%	-12.04%	-6.49%	-8.73%	9.71%	-4.14%	-12.81%	3.38%	2.84%	-6.53%	-41.63%
2021	-0.29%	2.49%	-2.33%	7.80%	-1.94%	5.05%	0.73%	2.54%	-5.67%	5.46%	-4.92%	1.17%	9.69%

From:

Call Center (CAT) +52 55-1103-6699

Sep 30, 2024

Where to buy:

- Online Banking (e-Actinver)
- Online Broker (Bursanet)

Actinver Brokerage Firm/Bank

Before investing please:

Jul 31, 2024

Consider the investment objectives, risks, charges and expenses of the fund or annuity and its investment options. Contact Actinver for a free prospectus and, if available, summary prospectus containing this information. Read it carefully.

Oct 31, 2023

For more information, please visit: https://www.actinver.com/fondos https://www.actinver.com/digital

Actinver

All data based on holdings as of Oct 31, 2024. The chart reflects a hypothetical \$1,000 USD investment (management and local taxes deducted, assumes reinvestment of dividends, coupons and/or capital gains calculated) calculated as of Oct 31, 2024. The chart reflects a hypothetical \$1,000 USD investment (management and local taxes deducted, assumes reinvestment of dividends, coupons and/or capital gains calculated) calculated as of Oct 31, 2024. The chart reflects and hope and unsestment will fluctuate so that an investor's shares, when sold or redeem, may be worth more or less than the original cost.

Asset

Management

Investment return and principal value of an investment will fluctuate so that an investor's shares, when sold or redeem, may be Past performance and does not guarantee future results. Performance could be positive or negative. The Funds are regulated by Comisión Nacional Bancaria y de Valores (CNBV), local regulator for investment funds.

Acostúmbrate a ganar más®