

**FUND'S DESCRIPTION** 

## **Global Equity**

## October, 2024



Global Equity Fund with an Investment Strategy based on companies within the healthcare sector that seek to make of innovation its advantage to unlock its potential.

#### **FUND KEY ASPECTS**

1. Active Managed Global Equity Fund.



- 2. Fund's strategy with a focus on healthcare companies involved in the development of new medicines, medical artifacts, research on cure of rare diseases, and those which are centered on cost saving strategies whithin the healthcare system.
- 3. Due to global population aging trends, demand for healthcare services is currently on the rise.

Actinve	Asset Manageme	nt
Global Equity		
KEY INFORMATION	N	
Share Class	<b>B</b> (618.7 mp	)
ID Price Vendor	52_SALUD_B	
ISIN	MX52SA0R0013	
Term	Long-Term	
Rating	N/A	
Investor	Individual, Legal Entity, Non- Taxable	
Buy	Every business day	
Sell	Daily	
Settlement Date	24 hrs.	
AUM's (mp)	680.19	

#### **ACTINVER FUNDS**

**LOCAL EQUITY GLOBAL EQUITY** NEARSHORING **GLOBAL TEMATIK** 

ACTIVAR ACTICRE MAYA ACTIED ACTISOO ACTIRVT ESFERA ACTGLCS OPORT1 JPMRVUS TEMATIK DIGITAL ROBOTIK ECOFUND SALUD

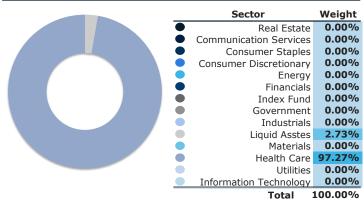
Active Management

Active Management

# TOP 10 HOLDINGS<sup>1</sup>

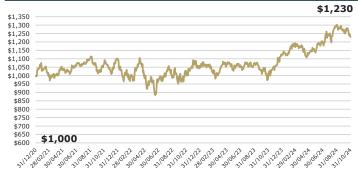
<b>ID Price Vendor</b>	Issuer	Sector	Weight		
1ASP_LLY_*	Eli Lilly & Co	Health Ca	12.21%		
1ASP_ABBV_*	AbbVie Inc	Health Ca	9.36%		
1ASP_UNH_*	UnitedHealth Group Inc	Health Ca	8.97%		
1ASP_TMO_*	Thermo Fisher Scientifi	Health Ca	6.43%		
1ASP_BSX_*	Boston Scientific Corp	Health Ca	4.87%		
1ASP_GILD_*	Gilead Sciences Inc	Health Ca	4.39%		
1ASP_DHR_*	Danaher Corp	Health Ca	4.34%		
1ASP_VRTX_*	Vertex Pharmaceuticals	Health Ca	4.20%		
1ASP_SYK_*	Stryker Corp	Health Ca	3.46%		
1ASP_PEN_*	Penumbra Inc	Health Ca	3.37%		
		Total	61.60%		

### SECTOR BREAKDOWN<sup>1</sup>

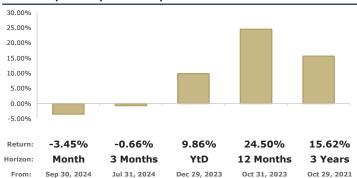


-"Liquid Assets" includes 1-day government repo and/or deposit accounts in MXN, USD and/or EUR.

# **GROWTH OF HYPOTHETICAL** \$1,000.00 USD<sup>2</sup>



## **CURRENT RETURNS AS OF** OCT 31, 2024; IN USD, ABSOLUTE<sup>3</sup>



## CALENDAR RETURNS; IN USD, ABSOLUTE<sup>3</sup>

Share Class B	Jan	Feb	Mar	Apr	May	Jun	Jul	Aug	Sep	Oct	Nov	Dec	YEAR
2024	0.97%	3.48%	1.00%	-4.17%	1.78%	4.57%	2.76%	5.09%	-2.10%	-3.45%			9.86%
2023	0.39%	-4.47%	2.61%	2.64%	-3.09%	2.71%	0.91%	-0.36%	-3.61%	-4.01%	6.50%	6.40%	5.99%
2022	-8.39%	-0.56%	5.66%	-6.69%	-1.20%	-0.62%	3.92%	-1.87%	-1.98%	6.27%	4.74%	-1.83%	-3.69%
2021	2.84%	-3.17%	0.92%	2.69%	-0.82%	3.34%	0.94%	3.30%	-6.53%	3.15%	-4.23%	7.65%	9.65%



Asset Management

Acostúmbrate a ganar más® For more information, please visit: https://www.actinver.com/fondos https://www.actinver.com/salud

#### Call Center (CAT) +52 55-1103-6699

Where to buy:

- Online Banking (e-Actinver)
- Online Broker (Bursanet) • Actinver Brokerage Firm/Bank
- Before investing please:

Consider the investment objectives, risks, charges and expenses of the fund or annuity and its investment options. Contact Actinver for a free prospectus and, if available, summary prospectus containing this information. Read it carefully.

All data based on holdings as of Oct 31, 2024.
The chart reflects a hypothetical \$1,000 USD investment (management and local taxes deducted, assumes reinvestment of dividends, coupons and/or capital gains calculated) calculated as of Oct 31, 2024.
Equity Funds' absolute returns in USD (management and local taxes deducted according to the share class) as of Oct 31, 2024.
Equity Funds' absolute returns in USD (management and local taxes deducted according to the share class) as of Oct 31, 2024.
Equity Funds' application of the share class of Oct 31, 2024.
Equity Funds' and Comparison of Comparison o

Investment return and principal value of an investment will fluctuate so that an investor's shares, when sold or redeem, may be Past performance and does not guarantee future results. Performance could be positive or negative. The Funds are regulated by Comisión Nacional Bancaria y de Valores (CNBV), local regulator for investment funds.